


GOOD-ARK Electronics

Reverse Voltage 600~1000V Ountput Current 20.0A

Features

- Thin Single In-Line package;
- Ideal for printed circuit boards;
- Glass Passivated chip junction;
- Low profile package;
- High Surge current capability;
- High case dielectric strength of 2500 VRMS;
- Plastic package has Underwrites Laboratory
 Flammability Classification 94V-0;
- Same footprint V.S GBJ package;



GBJL

Typical Applications

• General purpose use in ac-to-dc bridge full wave rectification for TV, Monitor, SMPS, Adapter, Printer, Audio equipment, and Home Applications application

Mechanical Data

- Case: GBJL;Epoxy meets UL-94V-0 Flammability rating; Base P/N with suffix"E" on packing code-halogen free;
- Terminals:Matte tin plated leads, solderable per J-STD-002 and JESD22-B102; E3 suffix for customer grade, meet JESD 201;

Maximum Ratings (TA = 25 °C unless otherwise noted)								
Parameter		Symbol	GBJL20J	GBJL20K	GBJL20M	Unit		
Maximum repetitive peak reverse voltage		V _{RRM}	600	800	1000	V		
Maximum RMS voltage		V _{RMS}	420	560	700	٧		
Maximum DC blocking voltage		V _{DC}	600	800	1000	V		
Maximum average forward rectified output current at	T _C =110°C	I _{F(AV)}	20 ⁽¹⁾		А			
	T _A =25°C		3.5 ②					
Peak forward surge current single sine-wave superimposed on rated load (JEDEC Method)		I _{FSM}	280		Α			
Rating for fusing (t≤8.3ms)		l ² t	327		A ² s			
Operating junction and storage temperature range		T_J, T_{STG}	-55 to 150			°C		



GBJL20J thru GBJL20M

GOOD-ARK Electronics

Electrical Characteristics (TA = 25 °C unless otherwise noted)								
Parameter	Test Conditions	Symbol	GBJL20J	GBJL20K	GBJL20M	Unit		
Maximum instantaneous forward voltage	I _F =10.0A	V _F	0.98		Volts			
Maximum DC reverse current at rated DC blocking voltage	TA=25℃		5.0					
	TA=125℃	I _R	150			μA		
Typical thermal resistance per leg		R θJA ⁽²⁾	22					
		R өJC (1,3)	2.5		°C/W			

Notes:

- 1). Unit case mounted on Al plate heatsink;
- 2). Units mounted on PCB without heatsink;
- 3). Recommended mounting position is to bolt down on heatsink with silicone thermal compound for maximum heat transfer with M3 screw.

GOOD-ARK Electronics

Ratings and Characteristics Curves

(TA = 25°C unless otherwise noted)

FIG.1-DERATING CURVE FOR OUTPUT RECTIFIED CURRENT

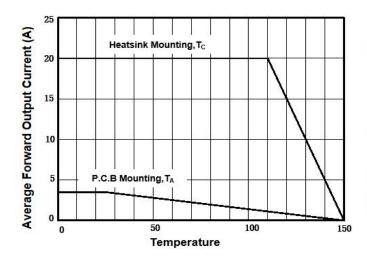


FIG.2-MAXIMUM NON-REPETITEVE PEAK FORWARD SUGER CURRENT

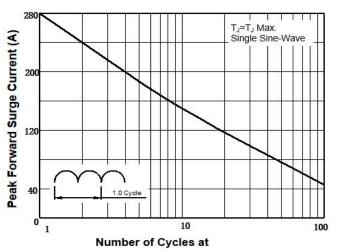


FIG.3-TYPICAL INSTANTANEOUS FORWARD CHARACTERISITCS

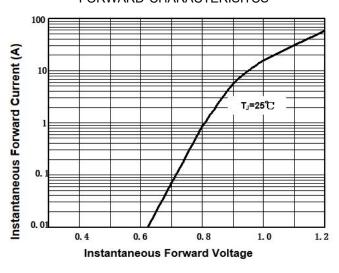
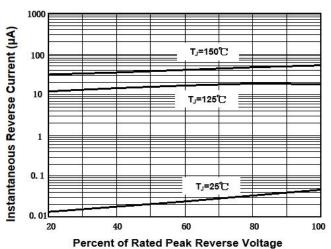


FIG.4-TYPICAL REAK REVERSE VOLTAGE CHARACTERISTICS



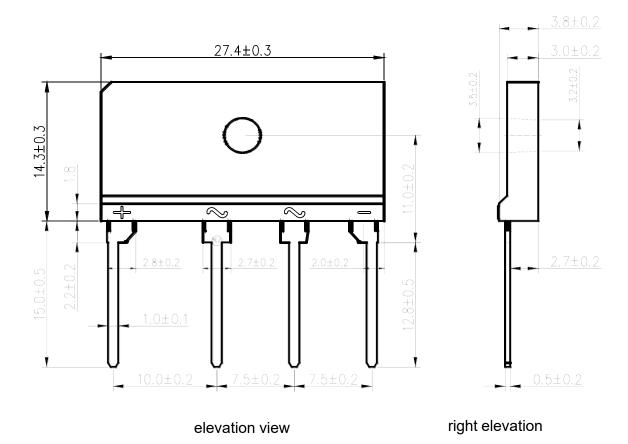


GOOD-ARK Electronics

Package Outline Dimensions

Unit:mm

First angle projection



Revision History

Document Version	Date of release	Discription of changes
Rev.A	2021/3/1	Released Datasheet
Rev.B	2023/12/17	Modify document format



GBJL20J thru GBJL20M

GOOD-ARK Electronics

Disclaimers

These materials are intended as a reference to assist our customers in the selection of the Suzhou Good-Ark product best suited to the customer's application; they do not convey any license under any intellectual property rights, or any other rights, belonging to Suzhou Good-Ark Electronics Co., Ltd.or a third party.

Suzhou Good-Ark Electronics Co., Ltd. assumes no responsibility for any damage, or infringement of any third-party's rights, originating in the use of any product data, diagrams, charts, programs, algorithms, or circuit application examples contained in these materials.

All information contained in these materials, including product data, diagrams, charts, programs and algorithms represents information on products at the time of publication of these materials, and are subject to change by Suzhou Good-Ark Electronics Co., Ltd. without notice due to product improvements or other reasons. It is therefore recommended that customers contact Suzhou Good-Ark Electronics Co., Ltd. or an authorized Suzhou Good-Ark Electronics Co., Ltd. for the latest product information before purchasing a product listed herein. The information described here may contain technical inaccuracies or typographical errors. Suzhou Good-Ark Electronics Co., Ltd. assumes no responsibility for any damage, liability, or other loss rising from these inaccuracies or errors. Please also pay attention to information published by Suzhou Good-Ark Electronics Co., Ltd. by various means, including our website home page. (http://www.goodark.com)

When using any or all of the information contained in these materials, including product data, diagrams, charts, programs, and algorithms, Please be sure to evaluate all information as a total system before making a final decision on the applicability of the information and products. Suzhou Good-Ark Electronics Co., Ltd. assumes no responsibility for any damage, liability or other loss resulting from the information contained herein.

The prior written approval of Suzhou Good-Ark Electronics Co., Ltd. is necessary to reprint or reproduce in whole or in part these materials.

Please contact Suzhou Good-Ark Electronics Co., Ltd. or an authorized distributor for further details on these materials or the products contained herein.